

Lanthanum anomalies provide constraints on macrofaunal predation at methane seeps

X. Wang, Z. Jia, J. Peckmann, S. Kiel, Jean-Alix Barrat, G. Bayon, J. Li, L.

Yin, T. Wei, Q. Liang, et al.

▶ To cite this version:

X. Wang, Z. Jia, J. Peckmann, S. Kiel, Jean-Alix Barrat, et al.. Lanthanum anomalies provide constraints on macrofaunal predation at methane seeps. Geochemical Perspectives Letters, 2024, 30, pp.40-45. 10.7185/geochemlet.2420. hal-04664343

HAL Id: hal-04664343 https://hal.univ-brest.fr/hal-04664343v1

Submitted on 26 Aug 2024 $\,$

HAL is a multi-disciplinary open access archive for the deposit and dissemination of scientific research documents, whether they are published or not. The documents may come from teaching and research institutions in France or abroad, or from public or private research centers. L'archive ouverte pluridisciplinaire **HAL**, est destinée au dépôt et à la diffusion de documents scientifiques de niveau recherche, publiés ou non, émanant des établissements d'enseignement et de recherche français ou étrangers, des laboratoires publics ou privés.



Distributed under a Creative Commons Attribution - NonCommercial - NoDerivatives 4.0 International License



© 2024 The Authors Published by the European Association of Geochemistry

Lanthanum anomalies provide constraints on macrofaunal predation at methane seeps

X. Wang^{1,2*}, Z. Jia¹, J. Peckmann³, S. Kiel⁴, J.-A. Barrat⁵, G. Bayon⁶, J. Li⁷, L. Yin⁸, T. Wei⁹, Q. Liang¹⁰, D. Feng^{1,2*}



Abstract

https://doi.org/10.7185/geochemlet.2420



The feeding habits and predation behaviour of organisms can exert significant control on the dynamics of local food webs. Yet, little is known about the effects of predation on the material and trophic transfer dynamics in chemosynthesis-based ecosystems. Here, we investigated the rare earth element (REE) composition of soft tissues and hardparts for thiotrophy-dependent vesicomyid clams (Archivesica marissinica), aerobic methanotrophy-dependent bathymodiolin mussels (Gigantidas haimaensis), in addition to turrid gastropods (Phymorhynchus buccinoides) and parasitic scale worms (Branchipolynoe pettiboneae) from the Haima seeps of the South China Sea; the latter two species are predators feeding on mussels. Our goal was to determine if the specific, microbially-derived, light REE enrichment characteristics of seep mussels can be trans-

ferred to the biomass of their predators. The vesicomyid clams were found to exhibit light REE patterns similar to that of seawater. In contrast, the bathymodiolin mussels, turrid gastropods, and scale worms revealed pronounced lanthanum (La) enrichment, agreeing with substantial transfer of La within the local food web. The observed enrichment of La in seep dwelling predators represents an independent method for monitoring the dynamics within seep ecosystems and potentially for assessing faunal interactions in ancient chemosynthesis-based ecosystems.

Received 23 February 2024 | Accepted 26 April 2024 | Published 28 May 2024

Introduction

Understanding food web structures is essential for comprehending the composition, functionality, and stability of ecosystems. Predation is a crucial component of food web structures and plays a vital role in regulating the population dynamics and maintaining population equilibrium within an ecosystem. Predator-prey interactions also influence species distribution across trophic levels, affecting the flow of energy and matter within the ecosystem. These interactions, in conjunction with adaptation and evolution, contribute to the complexity of food webs and ecological networks. Overall, predator-prey relationships are recognised as important mechanisms in structuring ecosystems (van Denderen et al., 2018).

Submarine seep ecosystems are found worldwide along continental margins (Levin et al., 2016). Unlike ecosystems that rely on photosynthesis, seeps are typified by chemosynthesisbased ecosystems that primarily obtain energy from the

oxidation of reduced compounds like methane and hydrogen sulfide. These ecosystems are typified by a low diversity but high abundance of the dominant species (Jørgensen and Boetius, 2007). The community structure is influenced by the availability of energy sources, as well as other factors such as predation, water depth, substrate type, and ecological succession (MacAvoy et al., 2002; Morganti et al., 2022).

The impact of predation on the community structure of seep ecosystems is still not fully understood (Levin et al., 2016). Previous studies have suggested that predators in these ecosystems do not play a dominate role and their influence is typically considered modest (Portail et al., 2016). However, some studies have shown that predation can facilitate trophic transfer and regulate species diversity in seep ecosystems (MacAvoy et al., 2002; Olsen et al., 2014). For example, predation pressure has been found to be the main factor behind the inverse correlation between macrofauna and meiofauna/nematode densities

^{1.} College of Oceanography and Ecological Science, Shanghai Ocean University, Shanghai 201306, China

^{2.} Laboratory for Marine Mineral Resources, Qingdao Marine Science and Technology Center, Qingdao 266237, China

^{3.} Institute for Geology, Center for Earth System Research and Sustainability, Universität Hamburg, 20146 Hamburg, Germany

⁴ Swedish Museum of Natural History, Department of Palaeobiology, 10405 Stockholm, Sweden

^{5.} Univ Brest, CNRS, Ifremer, IRD, LEMAR, Institut Universitaire Européen de la Mer (IUEM), Place Nicolas Copernic, 29280 Plouzané, France

Univ Brest, CNRS, Ifremer, Geo-Ocean, F-29280 Plouzané, France 6.

State Key Laboratory of Palaeobiology and Stratigraphy, Nanjing Institute of Geology and Palaeontology and Center for Excellence in Life and Paleoenvironment, Chinese Academy of Sciences, 39 East Beijing Road, Nanjing 210008, China

Hebei Key Laboratory of Strategic Critical Mineral Resources, Hebei GEO University, Shijiazhuang 050031, China 8.

Department of Ocean Science, The Hong Kong University of Science and Technology, Hong Kong, China

^{10.} MLR Key Laboratory of Marine Mineral Resources, Guangzhou Marine Geological Survey, China Geological Survey, Guangzhou 510070, China

Corresponding author (email: xd-wang@shou.edu.cn, dfeng@shou.edu.cn)

among the seep benthos (Van Gaever *et al.*, 2009). Predation by metazoans may also explain the differences in copepod abundance between mussel beds and tubeworm colonies at seeps in the Gulf of Mexico (Plum *et al.*, 2015). Moreover, seeps serve as nurseries for deep sea predators, which can greatly affect the diversity of animal species along continental margins (Treude *et al.*, 2011; Danovaro *et al.*, 2022). Understanding the variables influencing the community composition of seep ecosystems, particularly the role of predation, is crucial for comprehending the succession dynamics and the evolution of chemosynthesis-based faunas in Earth history (Treude *et al.*, 2011; Kiel *et al.*, 2016).

Bathymodiolin mussels serve as an ideal focal point for investigating the trophic transfer and the turnover of material within seep ecosystems. Regarding their trophic level, mussels can be classified as primary consumers (Portail *et al.*, 2016). Seep dwelling mussels rely on endosymbiotic primary producers, such as methanotrophic and/or thiotrophic bacteria. In turn, mussels serve as prey for higher level consumers. Representative examples of these higher level consumers include the turrid gastropod *Phymorhynchus buccinoides* and the scale worm *Branchipolynoe pettiboneae* at the Haima seeps of the South China Sea (Fujikura *et al.*, 2009; Takahashi *et al.*, 2012).

Turrid gastropods of the genus Phymorhynchus are common in various deep sea habitats such as hydrothermal vents, hydrocarbon seeps, and sunken wood, where they are unspecialised predators that benefit from the high mass of available food in these ecosystems (Sasaki et al., 2010). Stable carbon and nitrogen isotope analysis conducted on P. buccinoides specimens collected at the Haima seeps indicated a dependence on local chemosynthetic carbon sources, with the gastropods taking up methane-derived carbon through predation (Ke et al., 2022). Phymorhynchus has a well developed, funnel-shaped rhynchostome that facilitates its predatory behaviour (Warén and Bouchet, 2001), and fragments of various organisms in the gut of Phymorhynchus have been documented (Sasaki et al., 2010). Its predation on mussels has been demonstrated by in situ behavioural observations and bait trap experiments as well as anatomic examination (Fujikura et al., 2009).

Scale worms can thrive in a wide range of habitats and frequently engage in a 'parasitic' relationship with mussels within seep ecosystems (Becker et al., 2013; Yao et al., 2022). Previous stable isotope analyses conducted on scale worms from hydrocarbon seeps indicated their reliance on chemosynthesis-based biomass (Becker et al., 2013; Ke et al., 2022). Based on their jaw structure, it has been inferred that the scale worms exhibit predatory behaviour (Fauchald and Jumars, 1979). Likewise, mussel fragments have been discovered among the stomach contents of the parasitic scale worm Branchipolynoe symmyitilida (Desbruyères *et al.*, 1985). Nitrogen stable isotope compositions of amino acids of the scale worm B. pettiboneae and its host mussel indicate that the mussel serves as the primary source of amino acids for the adult parasitic worm (Takahashi et al., 2012). Parasitism of B. pettiboneae within G. haimaensis was confirmed and described in detail by Yao et al. (2022).

Here, we developed a new approach to quantify the trophic transfer among seep macrofauna (the thiotrophydependent vesicomyid clam *Archivesica marissinica*, the aerobic methanotrophy-dependent bathymodiolin mussel *Gigantidas haimaensis*, the heterotrophic turrid gastropod *P. buccinoides*, and the scale worm *B. pettiboneae*) from the Haima seeps of the South China Sea (Fig. 1, Table S-1), with the latter two species known to be feeding on mussels. We analysed the contents of rare earth elements (REEs), particularly lanthanum (La), of these species to evaluate the predation dynamics in seep ecosystems. This approach is based on the facts that (1) the occurrence of La anomalies in seep dwelling metazoans is a robust fingerprint of methanotrophy since the second step in the aerobic oxidation of methane (CH₃OH \rightarrow HCHO) can be catalysed by La (Semrau *et al.*, 2018; Wang *et al.*, 2020), and (2) aerobic methanotrophydependent mussels are ubiquitous in seep ecosystems (Wang *et al.*, 2022).

Results

The contents of light REEs in the four examined metazoan species vary from several ng/g to several hundred ng/g. Notably, only two samples of bathymodiolin mussels exhibit contents at the µg/g level (Tables S-2 to S-5). The distribution patterns of REEs in the chemosymbiotic bivalves align with previous studies – the REE compositions of the clams fall between the compositions of terrigenous sediments and seawater, lacking light REE enrichment (Fig. S-2), while the light REE contents in the gills of the mussels are one order of magnitude higher than contents in the clams, particularly with respect to La (Fig. S-3). The scale worms as a whole and some of types of soft tissue (gills and visceral mass) of the turrid gastropods reveal an enrichment of La (Figs. S-4, S-5). However, no such enrichment was observed in the shells of the turrid gastropods (Fig. S-4).

Discussion

By determining the La and Ce anomalies (La/La^{*} and Ce/Ce^{*}; Eq. 1 and 2; *cf*. Barrat *et al.*, 2023)

$$La/La^* = La_{sn} \times Nd_{sn}^2/Pr_{sn}^3$$
 Eq. 1

$$Ce/Ce^* = Ce_{sn} \times Nd_{sn}/Pr_{sn}^2$$
 Eq. 2

for four invertebrate species from the Haima seeps, we find that the REE patterns of the thiotrophy-dependent A. marissinica resemble the REE compositions of other seep dwelling clams (Wang et al., 2020). Additionally, the La anomaly $(La/La^* =$ 1.15–2.64) observed for A. marissinica is similar to that of thiotrophy-dependent mussels from seeps on the Costa Rica margin (Barrat et al., 2022a). The Ce anomaly in A. marissinica soft tissue $(Ce/Ce^* = 0.23 - 1.02)$ is typically lower than that of its shells (Ce/Ce^{*} = 1.08-1.42). The presence of positive Ce anomalies in shells, agreeing with reducing conditions, is likely indicative of the clams' semi-infaunal lifestyle. In contrast, the shells of the epifaunal mussel G. haimaensis yielded minor negative Ce anomalies (Ce/Ce^{*} = 0.90-1.03), reflecting their exposure to oxic seawater. The La anomalies of mussel shells (La/La* = 2.10–3.71) are similar to previous findings (La/La^{*} = 2.50-3.92, Wang et al., 2020) – slightly higher than the La anomalies of Gigantidas shells from the Brine Pool and Bush Hill sites of the Gulf of Mexico (La/La^{*} = 1.73-2.70), but significantly lower than the anomalies of two Bathymodiolus shells from Edison Seamount (La/La^{*} = 7.88–11.89; Barrat *et al.*, 2022a). While the magnitude of the mussels' La anomaly could possibly relate to the efficiency of La utilisation during aerobic oxidation of methane by their symbiotic bacteria (Lin et al., 2023), understanding the cause of the variability of La enrichment in seep mussels requires further investigation.

Although the observed patterns suggest that aerobic methanotrophy-dependent mussels are typified by a distinctive accumulation of light REEs (Fig. S-3), it appears that these mussels cannot be differentiated from thiotrophy-dependent clams solely based on the extent of the La anomaly. We therefore suggest employing a (La/Nd)_{sn} vs (Pr/Nd)_{sn} diagram as a means of differentiation (Fig. 2; cf. Wang et al., 2020; Barrat et al., 2022a, 2023). In this diagram, clam soft tissues are primarily situated




Figure 1 (a) Approximate sampling location (Haima seeps). (b) Coexisting *Gigantidas haimaensis* (periphery) and *Phymorhynchus buccinoides* (centre) on the seabed. (c) Species investigated in this study. (c1-c2) *Archivesica marissinica;* (c3-c4) *G. haimaensis;* (c5) *Branchipolynoe pettiboneae;* (c6) *P. buccinoides.* Note that in c4, *B. pettiboneae* is parasitic in *G. haimaensis.* Scale bars are 3 cm.

in the lower left corner, with $(La/Nd)_{sn}$ ranging from 0.93 to 2.14 and $(Pr/Nd)_{sn}$ ranging from 0.85 to 1.05. Similarly, clam shells occupy the same region of the diagram, with $(La/Nd)_{sn}$ ratios ranging from 0.99 to 1.22 and $(Pr/Nd)_{sn}$ ratios ranging from 0.84 to 0.91. In contrast, mussel soft tissue – $(La/Nd)_{sn} = 1.25-16.51$, $(Pr/Nd)_{sn} = 0.83-2.22$ – and shells – $(La/Nd)_{sn} = 3.60-8.28$, $(Pr/Nd)_{sn} = 1.20-1.35$ – tend toward the upper right quadrant of the diagram.

With mussels being part of the diet of the predatory gastropod Phymorhynus (Fujikura et al., 2009; Sasaki et al., 2010), it is likely that the gastropod assimilates some components of the mussels, and consequently could also acquire the mussels' La enrichment. Indeed, our findings show that the La $(La/La^* =$ 1.08-3.39) and Ce anomalies (Ce/Ce* = 0.40-1.01) of P. buccinoides closely resemble those of mussels. Predation on mussels is further in accord with the (La/Nd)_{sn} ratios from 1.02 to 3.43, and the (Pr/Nd)_{sn} ratios from 0.88 to 1.14 found in the gills of P. buccinoides. The same argument applies to the composition of the gastropod's visceral mass with (La/Nd)_{sn} ratios ranging from 2.86 to 4.05 and (Pr/Nd)_{sn} ratios ranging from 1.04 to 1.25. The shells of *P. buccinoides* (n = 5), with $(La/Nd)_{sn}$ ratios ranging from 1.04 to 1.40 and (Pr/Nd)_{sn} ratios ranging from 0.81 to 0.89, do not exhibit significant enrichment of light REEs. Further measurements of additional predatory species with fossilisable hard parts would be needed to test whether this approach can be applied to ancient seep deposits (Kiel et al., 2016).

Scale worms of the genus *Branchipolynoe* are known to parasitise within bathymodiolin mussels (Desbruyères *et al.*, 1985; Becker *et al.*, 2013), and it can therefore be anticipated that they will exhibit positive La anomalies similar to those observed in *P. buccinoides*. Indeed, specimens of *B. pettiboneae* are found to exhibit positive La anomalies (La/La^{*} = 2.55–14.23, (La/Nd)_{sn} = 2.18–17.42), likely due to the long term parasitic relationship between the scale worm and mussels, where the

scale worm's diet is essentially mussel based. *Phymorhynchus* gastropods, on the other hand, display more omnivorous feeding habits. Interestingly, the degree of the La anomaly in the scale worms is found to be even higher than that of its host mussels (Fig. 2). A potential and simple explanation is that in predator-prey relationships, metal elements become more enriched in organisms of higher trophic levels (biomagnification effect), as in the case of mercury accumulation in the food chain of aquatic organisms (Sun *et al.*, 2020). In summary, *B. pettiboneae* and some of the soft tissues of *P. buccinoides* (gills and visceral mass) exhibit significant enrichment of La. The corresponding La anomalies reflect the interaction between these predatory metazoan species and the aerobic methanotrophy-dependent *G. haimaensis* mussels within the food web structure of the Haima seep ecosystem (Fig. 3).

Finally, we put forward a Bayesian mixing model for assessing the relative contributions of various end members based on the degree of light REE enrichment, with particular focus on the La anomaly. The underlying principle of this method resembles the determination of nutritional interactions among large animals in chemosynthesis-based ecosystems using stable isotopes (Ke et al., 2022). The method is described in detail in the Supplementary Information. In short, the calculation indicates that the proportion of the La anomaly originating from the bathymodiolin mussels - and consequently the food sources – of *P. buccinoides* at the Haima seep site is approximately 50.4 %. This proportion is very similar to the value obtained through the estimate based on stable carbon isotopes (51.0 %; Fig. S-6). When applied to the *B. pettiboneae* from the Haima seep site, the proportion of La anomaly originating from the bathymodiolin mussels is approximately 87.9 %; a proportion almost identical to the value obtained with carbon isotopes (~88.5 %; Fig. S-7). Such estimates suggest that the cycling of La and carbon between tropic levels in seep ecosystems is similar and conservative.

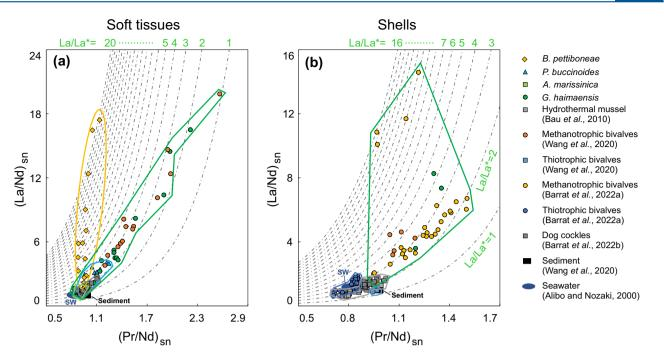


Figure 2 (La/Nd)_{sn} vs. (Pr/Nd)_{sn} plots for (a) soft tissues and (b) shells of various macrofauna from the Haima seeps. Previous work (Bau *et al.*, 2010; Wang *et al.*, 2020; Barrat *et al.*, 2022a,b), seawater (SW; Alibo and Nozaki, 2000) and sediment from the Haima seeps (Wang *et al.*, 2020) are shown for comparison.

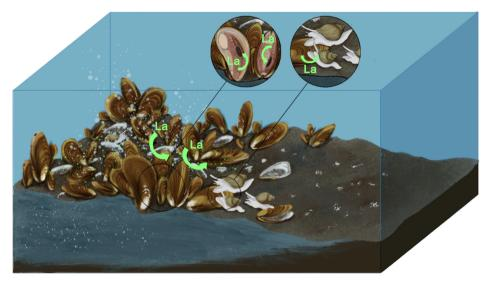


Figure 3 Conceptual diagram of predator-prey interactions within seep ecosystems. La = lanthanum.

Conclusions and Perspectives

Rare earth element (REE) analyses of four invertebrate taxa from the Haima seeps of the South China Sea, the thiotrophydependent vesicomyid clam *Archivesica marissinica*, the aerobic methanotrophy-dependent bathymodiolin mussel *Gigantidas haimaensis*, the turrid gastropod *Phymorhynchus buccinoides*, and the scale worm *Branchipolynoe pettiboneae*, revealed that REE compositions faithfully record predation on bathymodiolin mussels by the gastropod and the scale worm. By using a Bayesian mixing model, we have developed a new approach for evaluating the trophic transfer within the food chain at seeps based on REE abundances. Our results suggest that approximately 50 % of the food consumed by the gastropod is sourced from the mussels, whereas mussels could represent up to 90 % to the diet of the scale worm. The novel REE geochemistry approach presented here provides a promising tool for studying the community structure and predator-prey interactions in seep dwelling organisms.

Acknowledgements

Comments provided by editor Andreas Kappler and two anonymous reviewers helped to improve the manuscript. Prof. Jun Tao (Guangzhou Marine Geological Survey, China) is acknowledged for providing the image used in the graphical abstract. We thank the crew of R/V *Haiyang-06* as well as the operation team of *Haima* ROV for their professional assistance throughout the cruises. This study was partially supported by the National

Letter

Natural Science Foundation of China (Grants: 42106059 and 42225603), Shanghai Sailing Program (Grant: 21YF1416800) and Chenguang Program of Shanghai Education Development Foundation and Shanghai Municipal Education Commission (Grant: 22CGA58).

Editor: Andreas Kappler

Additional Information

Supplementary Information accompanies this letter at https://www.geochemicalperspectivesletters.org/article2420.



© 2024 The Authors. This work is distributed under the Creative Commons Attribution Non-Commercial No-Derivatives 4.0

License, which permits unrestricted distribution provided the original author and source are credited. The material may not be adapted (remixed, transformed or built upon) or used for commercial purposes without written permission from the author. Additional information is available at https://www.geochemicalperspectivesletters.org/copyright-and-permissions.

Cite this letter as: Wang, X., Jia, Z., Peckmann, J., Kiel, S., Barrat, J.-A., Bayon, G., Li, J., Yin, L., Wei, T., Liang, Q., Feng, D. (2024) Lanthanum anomalies provide constraints on macrofaunal predation at methane seeps. *Geochem. Persp. Let.* 30, 40–45. https://doi.org/10.7185/geochemlet.2420

References

- ALIBO, D.S., NOZAKI, Y. (2000) Dissolved rare earth elements in the South China Sea: geochemical characterization of the water masses. *Journal of Geophysical Research* 105, 28771–28783. https://doi.org/10.1029/ 1999JC000283
- BARRAT, J.-A., BAYON, G., CARNEY, R.S., CHAUVAUD, L. (2022a) Rare earth elements as new biogeochemical proxies in deep-sea mussels. *Chemical Geology* 610, 121102. https://doi.org/10.1016/j.chemgeo.2022.121102
- BARRAT, J.-A., CHAUVAUD, L., OLIVIER, F., POITEVIN, P., BAYON, G., SALEM, D.B. (2022b) Rare earth elements and yttrium in suspension-feeding bivalves (dog cockle, *Glycymeris glycymeris* L.): Accumulation, vital effects and pollution. *Geochimica et Cosmochimica Acta* 339, 12–21. https://doi.org/10.1016/j.gca. 2022.10.033
- BARRAT, J.-A., BAYON, G., LALONDE, T. (2023) Calculation of cerium and lanthanum anomalies in geological and environmental samples. *Chemical Geology* 615, 121202. https://doi.org/10.1016/j.chemgeo.2022.121202
- BAU, M., BALAN, S., SCHMIDT, K., KOSCHINSKY, A. (2010) Rare earth elements in mussel shells of the *Mytilidae* family as tracers for hidden and fossil hightemperature hydrothermal systems. *Earth and Planetary Science Letters* 299, 310–316. https://doi.org/10.1016/j.epsl.2010.09.011
- BECKER, E.L., CORDES, E.E., MACKO, S.A., LEE, R.W., FISHER, C.R. (2013) Using stable isotope compositions of animal tissues to infer trophic interactions in Gulf of Mexico lower slope seep communities. *PLoS One* 8, e74459. https://doi. org/10.1371/journal.pone.0074459
- DANOVARO, R., FANELLI, E., AGUZZI, J., BILLETT, D., CARUGATI, L., CORINALDESI, C., DELL'ANNO, A., GGERDE, K., JAMIESON, A.J., KARK, S., MCCLAIN, C., LEVIN, L., LEVIN, N., RAMIREZ-LLODRA, E., RUHL, H., SMITH, C.R., SNELGROVE, P.V.R., THOMSEN, L., VAN DOVER, C.L., YASUHARA, M. (2022) Ecological variables for developing a global deep-ocean monitoring and conservation strategy. *Nature Ecology & Evolution* 4, 181–192. https://doi. org/10.1038/s41559-019-1091-z
- DESBRUYÈRES, D., GAILL, F., LAUBIER, L., FOUQUET, Y. (1985) Polychaetous annelids from hydrothermal vent ecosystems: an ecological overview. Bulletin of the Biological Society of Washington 6, 103–116.
- FAUCHALD, K., JUMARS, P.A. (1979) The diet of worms: a study of polychaete feeding guilds. Oceanography and Marine Biology Annual Review 17, 193–284.
- FUJIKURA, K., SASAKI, T., YAMANAKA, T., YOSHIDA, T. (2009) Turrids whelk, *Phymorhynchus buccinoides* feeds on *Bathymodiolus* mussels at a seep site in Sagami Bay, Japan. *Plankton and Benthos Research* 4, 23–30. https:// doi.org/10.3800/pbr.4.23

- JØRGENSEN, B.B., BOETIUS, A. (2007) Feast and famine microbial life in the deepsea bed. Nature Reviews Microbiology 5, 770–781. https://doi.org/10.1038/ nrmicro1745
- KE, Z., LI, R., CHEN, Y., CHEN, D., CHEN, Z., LIAN, X., TAN, Y. (2022) A preliminary study of macrofaunal communities and their carbon and nitrogen stable isotopes in the Haima cold seeps, South China Sea. *Deep-Sea Research I* 184, 103774. https://doi.org/10.1016/j.dsr.2022.103774
- KIEL, S., AMANO, K., JENKINS, R.G. (2016) Predation scar frequencies in chemosymbiotic bivalves at an Oligocene seep deposit and their potential relation to inferred sulfide tolerances. *Palaeogeography, Palaeoclimatology, Palaeoecology* 453, 139–145. https://doi.org/10.1016/j.palaeo.2016.04.026
- LEVIN, L.A., BACO, A.R., BOWDEN, D.A., COLACO, A., CORDES, E.E., CUNHA, M.R., DEMOPOULOS, A.W.J., GOBIN, J., GRUPE, B.M., LE, J., METAXAS, A., NETBURN, A.N., ROUSE, G.W., THURBER, A.R., TUNNICLIFFE, V., VAN DOVER, C.L., VANREUSEL, A., WATLING, L. (2016) Hydrothermal vents and methane seeps: rethinking the sphere of influence. *Frontiers in Marine Science* 3, 72. https://doi.org/10.3389/fmars.2016.00072
- LIN, Y.-T., XU, T., IP, J.C.-H., SUN, Y., FANG, L., LUAN, T., ZHANG, Y., QIAN, P.-Y., QIU, J.-W. (2023) Interactions among deep-sea mussels and their epibiotic and endosymbiotic chemoautotrophic bacteria: Insights from multi-omics analysis. *Zoological Research* 44, 106–125. https://doi.org/10.24272/j.issn. 2095-8137.2022.279
- MACAVOY, S.E., CARNEY, R.S., FISHER, C.R., MACKO, S.A. (2002) Use of chemosynthetic biomass by large, mobile, benthic predators in the Gulf of Mexico. *Marine Ecology Progress Series* 225, 65–78. https://doi.org/10.3354/meps225065
- MORGANTI, T.M., SLABY, B.M., DE KLUIJVER, A., BUSCH, K., HENTSCHEL, U., MIDDLEBURG, J.J., GROTHEER, H., MOLLENHAUER, G., DANNHEIM, J., RAPP, H.T., PURSER, A., BOETIUS, A. (2022) Giant sponge grounds of Central Arctic seamounts are associated with extinct seep life. Nature Communications 13, 638. https://doi.org/10.1038/s41467-022-28129-7
- OLSEN, B.R., TROEDSSON, C., HADZIAVDIC, K., PEDERSON, R.B., RAPP, H.T. (2014) A molecular gut content study of *Themisto abyssorum* (Amphipoda) from Arctic hydrothermal vent and cold seep systems. *Molecular Ecology* 23, 3877–3889. https://doi.org/10.1111/mec.12511
- PLUM, C., GOLLNER, S., MARTÍNEZ-ARBIZU, P., BRIGHT, M. (2015) Diversity and composition of the copepod communities associated with megafauna around a cold seep in the Gulf of Mexico with remarks on species biogeography. *Marine Biodiversity* 45, 419–432. https://doi.org/10.1007/s12526-014-0310-8
- PORTAIL, M., OLU, K., DUBOIS, S.F., ESCOBAR-BRIONES, E., GELINAS, Y., MENOT, L., SARRAZIN, J. (2016) Food-web complexity in Guaymas Basin hydrothermal vents and cold seeps. *PLoS One* 11, e0162263. https://doi.org/10.1371/ journal.pone.0162263
- POURMAND, A., DAUPHAS, N., IRELAND, T.J. (2012) A novel extraction chromatography and MC-ICP-MS technique for rapid analysis of REE, Sc and Y: Revising CIchondrite and Post-Archean Australian Shale (PAAS) abundances. *Chemical Geology* 291, 38–54. https://doi.org/10.1016/j.chemgeo.2011.08.011
- SASAKI, T., WARÉN, A., KANO, Y., OKUTANI, T., FUJIKURA, K. (2010) Gastropods from recent hot vents and cold seeps: systematics, diversity and life strategies. In: KIEL, S. (Ed.) *The Vent and Seep Biota*. Springer, Dordrecht, 169–254. https://doi.org/10.1007/978-90-481-9572-5_7
- SEMRAU, J.D., DISPIRITO, A.A., GU, W., YOON, S. (2018) Metals and methanotrophy. Applied and Environmental Microbiology 84, e02289–17. https://doi.org/10. 1128/AEM.02289-17
- SUN, R., YUAN, J., SONKE, J.E., ZHANG, Y., ZHANG, T., ZHENG, W., CHEN, S., MENG, M., CHEN, J., LIU, Y., PENG, X., LIU, C. (2020) Methylmercury produced in upper oceans accumulates in deep Mariana Trench fauna. *Nature Communications* 11, 3389. https://doi.org/10.1038/s41467-020-17045-3
- TAKAHASHI, Y., SASAKI, Y., CHIKARAISHI, Y., TSUCHIYA, M., WATANABE, H., ASAHIDA, T., MARUYAMA, T., FUJIKURA, K. (2012) Does the symbiotic scale-worm feed on the host mussel in deep-sea vent fields? *Researches in Organic Geochemistry* 28, 23–26.
- TREUDE, T., KIEL, S., LINKE, P., PECKMANN, J., GOEDERT, J.L. (2011) Elasmobranch egg capsules associated with modern and ancient cold seeps: a nursery for marine deep-water predators. *Marine Ecology Progress Series* 437, 175–181. https://doi.org/10.3354/meps09305
- VAN DENDEREN, P.D., LINDEGREN, M., MACKENZIE, B.R., WATSON, R.A., ANDERSEN, K.H. (2018) Global patterns in marine predatory fish. *Nature Ecology & Evolution* 2, 65–70. https://doi.org/10.1038/s41559-017-0388-z
- VAN GAEVER, S., GALERON, J., SIBUET, M., VANREUSEL, A. (2009) Deep-sea habitat heterogeneity influence on meiofaunal communities in the Gulf of Guinea. *Deep-Sea Research II* 56, 2259–2269. https://doi.org/10.1016/j. dsr2.2009.04.008
- WANG, X., BARRAT, J.-A., BAYON, G., CHAUVAUD, L., FENG, D. (2020) Lanthanum anomalies as fingerprints of methanotrophy. *Geochemical Perspectives Letters* 14, 26–30. https://doi.org/10.7185/geochemlet.2019

- WANG, X., GUAN, H., QIU, J.-W., XU, T., PECKMANN, J., CHEN, D., FENG, D. (2022) Macro-ecology of cold seeps in the South China Sea. Geosystems and Geoenvironment 1, 100081. https://doi.org/10.1016/j.geogeo.2022.100081
- WARÉN, A., BOUCHET, P. (2001) Gastropoda and Monoplacophora from hydrothermal vents and seeps; new taxa and records. *The Veliger* 44, 116–231.
- YAO, G., ZHANG, H., XIONG, P., JIA, H., HE, M. (2022) Effects of scale worm parasitism on interactions between the symbiotic gill microbiome and gene regulation in deep sea mussel hosts. *Frontiers in Microbiology* 13, 940766. https://doi. org/10.3389/fmicb.2022.940766