

Blind synchronization and sequences identification in CDMA transmissions

C.N. Nzéza, R. Gautier, Gilles Burel

▶ To cite this version:

C.N. Nzéza, R. Gautier, Gilles Burel. Blind synchronization and sequences identification in CDMA transmissions. IEEE MILCOM 2004. Military Communications Conference, 2004., Oct 2004, Monterey, United States. pp.1384-1390, 10.1109/MILCOM.2004.1495144. hal-03222241

HAL Id: hal-03222241 https://hal.univ-brest.fr/hal-03222241

Submitted on 17 Mar 2023

HAL is a multi-disciplinary open access archive for the deposit and dissemination of scientific research documents, whether they are published or not. The documents may come from teaching and research institutions in France or abroad, or from public or private research centers.

L'archive ouverte pluridisciplinaire **HAL**, est destinée au dépôt et à la diffusion de documents scientifiques de niveau recherche, publiés ou non, émanant des établissements d'enseignement et de recherche français ou étrangers, des laboratoires publics ou privés.

Copyright

Blind Synchronization and Sequences Identification in CDMA Transmissions

C. Nsiala Nzéza, Student Member, IEEE, R. Gautier, and G. Burel, Member, IEEE LEST - UMR CNRS 6165, Université de Bretagne Occidentale CS 93837, 29238 Brest cedex 3, France

crepin.nsiala@univ-brest.fr
http://www.univ-brest.fr/lest/tst/

ABSTRACT

Blind sequences estimation methods, which work without prior knowledge about the transmitter, have been proposed in [1]-[3]; but they are restricted to a single-user context. Here, we extend the approach originally proposed in [2] to the multi-user context. We have developed a fast and efficient blind synchronization criterion based on the behavior of the FROBENIUS square norm of a submatrix that scans the intercepted signal correlation matrix. By using eigenanalysis techniques and theoretical linear algebra results, we prove that the maxima of this criterion correspond to the synchronization times with transmitters. Then, eigenanalysis techniques allow to estimate the spreading sequences. Eigenanalysis was associated with additional processing modules aimed at solving dephasing problems due to the transmission channel.

Key-Words: Spread spectrum communications, Blind multi-user detection, DS-SS CDMA, Spectrum surveillance, Blind synchronization, Blind estimation, Signal interception.

I. INTRODUCTION

Spread spectrum signals have been used in the military domain for a long time for secure communications [4]. Nowadays, their field of application includes civilian transmissions, especially CDMA ones [5]. Thanks to the properties of the pseudo-random sequences used, the CDMA technique allows one to solve the problem of the growing number of users within a frequency band. Moreover, these signals being often below the noise level (due to a very low signal-to-noise ratio (SNR)), there is nearly no chance to detect them even in a non-cooperative context, i.e. spectrum surveillance.

Several semi-blind approaches have been proposed in CDMA transmissions context [6]–[12]. They assumed that one or many transmitter parameters were known. This led us to propose a method to perform a blind

synchronization of the Direct Spread Spectrum Sequence Division Multiple Access (DS-SS CDMA) signal with the spreading sequences. Once blind synchronization has been performed, eigenanalysis techniques allow us to estimate the spreading sequences of the transmitters. Finally, by using these estimated sequences, the signal is demodulated and the transmitted symbols are estimated. In practice, the received signal is sampled and divided into temporal windows of duration equal to the symbol period which is estimated as described in [3]. Then, a blind synchronization is achieved through eigenanalysis techniques before estimating the spreading sequences.

This paper is organized as follows: Section II introduces the signal model and assumptions made. Section III describes the proposed synchronization method. Section IV deals with the sequences identification method. The synchronization method is derived in Section V to apply to the dowlink transmission case. Section VI details and discusses the results of simulations. Finally, the conclusions are drawn in Section VII.

II. DS-SS CDMA SIGNAL MODEL

In a DS-SS CDMA transmission, the symbols a_{n_k} are multiplied by a pseudo-random sequence to spread the bandwidth. The baseband signal at the receiver filter output can be written (see [13], [14]) as:

$$y(t)=\sum_{n=1}^{N_u}\sum_{k=-\infty}^{+\infty}a_{n_k}h_n(t-kT_s-\tau_n)+b(t)$$
 where
$$h_n(t)=\sum_{l=0}^{P-1}c_{n_l}p(t-lT_c)$$

The notations below are adopted

- $-N_u$ is the total number of users,
- a_{n_k} is the k^{th} symbol of the n^{th} user,
- -p(t) is the convolution of the transmission filter, channel filter (which represents the channel echoes) and receiver filter,

- $h_n(t)$ is a virtual filter corresponding to the convolution of all filters of the transmission chain with the spreading sequence $\{c_{n_l}\}_{l=0\cdots P-1}$ for the n^{th} user, where P is the spreading sequence period,
- $-T_s$ is the symbol period,
- T_c is the chip period $(T_c = T_s/P)$,
- b(t) is a centered white Gaussian noise of variance σ_b^2 at the the receiver output,
- $-\tau_n$ is the corresponding transmission delay for the n^{th} transmission path (thus for the n^{th} user) which satisfies the condition $0 \leqslant \tau_n \leqslant T_s$ and remains constant during the observation time. It is assumed that $\tau_1 \leqslant \tau_2 \leqslant \cdots \leqslant \tau_n$.

Let us assume that:

- The baseband symbols of variance σ_a^2 are centered and uncorrelated.
- The noise is uncorrelated with the signal.
- $-T_s$ is the estimated symbol period. All other parameters are unknown.
- The signals are received with the same power: $\sigma_{s_i}^2 = \sigma_s^2 \ \forall i \in [1, N_u]$, where s_i stands for the i^{th} signal $(i^{th}$ user).
- The SNR (in dB) at the the receiver filter output is negative (the signal is hidden in the noise).

III. SYNCHRONIZATION CRITERION

The received signal is sampled and divided into N non-overlapping temporal windows of duration T_s . For clarity, we will detail the method only in the case of two users : we indeed, carried out theoretical developments later confirmed by simulations that enabled us to validate our method. So, in the following sections, $N_u=2$, $\tau_1=0$, and $\tau_2=\tau$. The received signal is

$$y(t) = \sum_{k=-\infty}^{+\infty} \left(a_{1_k} h_1(t - kT_s) + a_{2_k} h_2(t - kT_s - \tau) \right) + b(t)$$
(1)

Let us note:

- $-t = mT_s + t_0$, $m \in \mathbb{N}^*$, $0 \le t_0 \le T_s$, where t_0 is the desynchronization time between an entire symbol of the first signal and the analysis window,
- $-t_1 = t_0 \tau$, $0 \le t_1 \le T_s$, the desynchronization time between an entire symbol of the second signal and the analysis window.

The correlation matrix is given by:

$$\mathbf{R} = E\left\{\mathbf{y}_l \mathbf{y}_l^H\right\} \tag{2}$$

where \mathbf{y}_l is a column vector containing the set of M samples in the l^{th} analysis window and $E\{.\}$ is the estimated mean over N analysis windows. Let us define the vectors \mathbf{h}_{i_0} and $\mathbf{h}_{i_{-1},i}=1,\cdots,N_u$:

- For the spreading waveforms $h_1(t)$ and $h_2(t)$, \mathbf{h}_{i_0} contains the end (durations T_s-t_0 , i=1 and T_s-t_1 , i=2) followed by zeroes (respectively durations t_0 and t_1).
- For the spreading waveforms $h_1(t)$ and $h_2(t)$, \mathbf{h}_{i-1} contains zeros (durations t_0 , i=1 and t_1 , i=2) followed by the beginning (respectively durations T_s-t_0 and T_s-t_1).

Then, the intercepted signal in an analysis window can be written as:

$$\mathbf{y}_l = a_{1_l} \mathbf{h}_{1_0} + a_{1_{l+1}} \mathbf{h}_{1_{-1}} + a_{2_l} \mathbf{h}_{2_0} + a_{2_{l+1}} \mathbf{h}_{2_{-1}} + \mathbf{b}$$
 (3)

where **b** is the noise vector. The major problem with the multi-user case is the need to perform a blind synchronization. It consists in estimating the shifts t_0 and t_1 in order to readjust the analysis window on a entire symbol for either signal. Once this stage correctly carried out, each analysis window then contains either entire spreading sequence, apart from the effects of the global transmission filter. Let us assume $\mathbf{h}_i(t)$ is null except on $[0, T_s[$. The signal is sampled at the period T_e , with $T_s = MT_e$; the energy of each user is given by :

$$\epsilon_{h_i} = \epsilon_h = T_e \sum_{n=1}^{M} |\mathbf{h}_i(n)|^2 \le T_e ||\mathbf{h}_i||^2, i = 1, 2$$
 (4)

Moreover, let us suppose that ϵ_h is uniformly distributed over a symbol period; we obtain (5) and (6), which are both statistically valid if the length of the sequences is large enough, which is the current case [15], [16].

$$\begin{cases}
\|\mathbf{h}_{1_0}\|^2 \simeq \left(\frac{T_s - t_0}{T_s}\right) \|\mathbf{h}_1\|^2 \\
\|\mathbf{h}_{1_{-1}}\|^2 \simeq \frac{t_0}{T_s} \|\mathbf{h}_1\|^2
\end{cases}$$
(5)

$$\begin{cases} \|\mathbf{h}_{2_0}\|^2 \simeq \left(\frac{T_s - t_1}{T_s}\right) \|\mathbf{h}_2\|^2 \\ \|\mathbf{h}_{2_{-1}}\|^2 \simeq \frac{t_1}{T_s} \|\mathbf{h}_2\|^2 \end{cases}$$
 (6)

With respect to the unknown parameters t_0 , t_1 and sampling period T_e , the correlation matrix can be expressed as:

$$\mathbf{R} = \sigma_a^2 \frac{\epsilon_h}{T_e} \left\{ \left(\frac{T_s - t_0}{T_s} \right) \mathbf{v}_{1_0} \mathbf{v}_{1_0}^* + \frac{t_0}{T_s} \mathbf{v}_{1_{-1}} \mathbf{v}_{1_{-1}}^* + \left(\frac{T_s - t_1}{T_s} \right) \mathbf{v}_{2_0} \mathbf{v}_{2_0}^* + \frac{t_1}{T_s} \mathbf{v}_{2_{-1}} \mathbf{v}_{2_{-1}}^* \right\} + \sigma_b^2 \mathbf{I}$$
(7)

where \mathbf{v}_{i_0} and $\mathbf{v}_{i_{-1}}$ are normalized vectors of \mathbf{h}_{i_0} and $\mathbf{h}_{i_{-1}}$; \mathbf{I} is the identity matrix. Since $\sigma_s^2 = \frac{\sigma_a^2 \epsilon_h}{T_s}$, let us note $\rho = \frac{\sigma_s^2}{\sigma_b^2}$ the SNR of each spreading signal taken separately. The estimated correlation matrix is given by:

$$\mathbf{R} = \sigma_b^2 \left\{ \rho \beta \left\{ (1 - \alpha_0) \, \mathbf{v}_{1_0} \mathbf{v}_{1_0}^* + \alpha_0 \mathbf{v}_{1_{-1}} \mathbf{v}_{1_{-1}}^* + (1 - \alpha_1) \, \mathbf{v}_{2_0} \mathbf{v}_{2_0}^* + \alpha_1 \mathbf{v}_{2_{-1}} \mathbf{v}_{2_{-1}}^* \right\} + \mathbf{I} \right\}$$
(8)

where $\beta=\frac{T_s}{T_e}$, $\alpha_0=\frac{t_0}{T_e}$ and $\alpha_1=\frac{t_1}{T_e}$. Moreover, two different cases can occur according to the values of α_0 :

$$\begin{cases} \text{case 1}: & \alpha_0 = \alpha_1 + u, & \text{for} & 0 \leqslant \alpha_1 < 1 - u \\ \text{case 2}: & \alpha_0 = u - (1 - \alpha_1) & \text{for} & 1 - u \leqslant \alpha_1 < 1 \end{cases}$$

Fig. 1 illustrates one among the possible configurations.

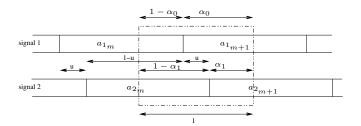


Fig. 1. Configuration: case 1

Equation (8) shows that the signal contribution is composed of four independent parts that generate four dominant eigenvalues. The proposed method consists in successively maximizing one of the two highest eigenvalues. In the event of synchronization of one of the users, Fig. 1 evidences the three remains independent parts, and thus three dominant eigenvalues. In CDMA systems, the intercorrelation between sequences is very low. According to (8), the eingenvalues are:

$$\begin{cases}
\lambda_{1} = \sigma_{b}^{2} \left\{ \rho \beta \left(1 - \alpha_{0} \right) + 1 \right\} \\
\lambda_{2} = \sigma_{b}^{2} \left\{ \rho \beta \alpha_{0} + 1 \right\} \\
\lambda_{3} = \sigma_{b}^{2} \left\{ \rho \beta \left(1 - \alpha_{1} \right) + 1 \right\} \\
\lambda_{4} = \sigma_{b}^{2} \left\{ \rho \beta \alpha_{1} + 1 \right\} \\
\lambda_{i} = \sigma_{b}^{2}, \quad i = 5, \dots, N
\end{cases}$$
(10)

Equation (10) demonstrates that, within a multiplicative factor, the sum of the eigenvalues is equal to the

total power (signal + noise). Thus, it is independent of the synchronization times (t_0 or t_1).

$$\sum_{i=1}^{N} \lambda_{i} = \sigma_{b}^{2} \left\{ 2 \left(\rho \beta + 1 \right) + N \right\} \tag{11}$$

So, we have a set of values of constant sum (with a concentration on certain values) in the case of synchronization. The suitable criterion to highlight the phenomenon of concentration is the sum of squares. The developed method maximizes the FROBENIUS square norm of the estimated correlation matrix and avoids the calculation of the eigenvalues since the sum of their squares is equal to the sum of the correlation matrix elements. The FROBENIUS square norm of matrix \mathbf{R} ($\|\mathbf{R}\|^2 = \sum_{i=1}^N \lambda_i^2$) is then written as:

$$\|\mathbf{R}\|^{2} = \sigma_{b}^{4} \left\{ 2\rho^{2}\beta^{2} \left[1 - \alpha_{0} - \alpha_{1} + \alpha_{0}^{2} + \alpha_{1}^{2} \right] + 4\rho\beta + N \right\}$$
(12)

The problem can be simplified by focusing on the variable part of the criterion (12) noted F. $\|\mathbf{R}\|^2$ and F have an alike behavior, it ensues that the results got for F will be valid for $\|\mathbf{R}\|^2$):

$$F = 1 - \alpha_0 + \alpha_0^2 - \alpha_1 + \alpha_1^2 \tag{13}$$

This relation does not emphasize that the term $|\alpha_0 - \alpha_1|$ is constant. According to (10), we have :

$$\begin{cases} \text{case 1}: & |\alpha_0 - \alpha_1| = \alpha_0 - \alpha_1 = u, \\ \text{case 2}: & |\alpha_0 - \alpha_1| = \alpha_1 - \alpha_0 = 1 - u \end{cases}$$
 (14)

A. Study of the case 1

In this case (see Fig. 1)

$$F = (1 - u + u^{2}) + 2(u - 1)\alpha_{1} + 2\alpha_{1}^{2}$$
 (15)

The derivative of F is

$$\frac{dF}{d\alpha_1} = 4\alpha_1 + 2(u - 1) \tag{16}$$

It is canceled for $\alpha_1 = \frac{1-u}{2}$. Since $0 \le u < 1$, the derivative is negative before this value and positive afterwards. It follows that the maxima of F are at the interval ends (cf. Fig. 2), i.e. for $\alpha_1 = 0$, and $\alpha_1 = 1-u$, which is equivalent to $\alpha_0 = 0$.

B. Study of the case 2

In the second case $(\alpha_0 = u - (1 - \alpha_1), \quad 1 - u \le \alpha_1 < 1)$, Fig. 3 can help for a better understanding. In a general way, the second case occurs, for fixed u, when $\alpha_0 \le \alpha_1$; in this case, $\alpha_1 = (1 + \alpha_0) - u$.

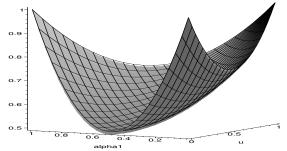


Fig. 2. Theoretical criterion (case 1)

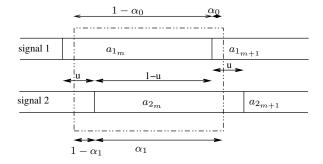


Fig. 3. Configuration: case 2

The criterion becomes:

$$F = (1 - 3u + u^{2}) + 2\alpha_{1}(u - 2) + 2\alpha_{1}^{2}$$
 (17)

The study of maxima of F in the second case leads to the same conclusions. The criterion derivative is canceled for $\alpha_1=1-\frac{u}{2}$. Therefore, finally, the criterion presents two maxima, they correspond to synchronization with either spreading sequence, i.e. $t_0=0$ or $t_1=0$.

IV. SEQUENCES ESTIMATION

After synchronization of one of the users ($\alpha_1 = 0$ for example), the correlation matrix becomes :

$$\mathbf{R} = \sigma_b^2 \left\{ \rho \beta \left\{ \left(1 - \frac{t_0}{T_s} \right) \mathbf{v}_{1_0} \mathbf{v}_{1_0}^* + \frac{t_0}{T_s} \mathbf{v}_{1_{-1}} \mathbf{v}_{1_{-1}}^* + \mathbf{v}_2 \mathbf{v}_2^* \right\} + \mathbf{I} \right\}$$

$$(18)$$

where v_2 is the vector containing an entire symbol, i.e. the sequence previously used to spread out this signal (apart from the effects of the total transmission filter). Relation (18) then highlights three dominating eigenvalues, the others being equal to the power noise.

$$\begin{cases} \lambda_{1} = \sigma_{b}^{2} \{ \rho \beta + 1 \} \\ \lambda_{2} = \sigma_{b}^{2} \{ \rho \beta (1 - \alpha_{0}) + 1 \} \\ \lambda_{3} = \sigma_{b}^{2} \{ \rho \beta \alpha_{0} + 1 \} \\ \lambda_{i} = \sigma_{b}^{2}, \quad i = 4, \dots, N \end{cases}$$
(19)

The largest eigenvalue corresponds to the eigenvector \mathbf{v}_2 , i.e. the spreading sequence of the second signal; the two other dominant values correspond to the eigenvectors \mathbf{v}_{1_0} and $\mathbf{v}_{1_{-1}}$ of the first signal.

The eigenvectors are calculated within a complex multiplicative factor due to diagonalization. The complex factor effects are canceled by normalizing the estimated eigenvector phase. It is made by maximizing its real part and imposing the positivity of its first component real part. In order to determine whether the sequence was initially complex or real, the variances of its real and imaginary parts after normalization are compared. The sequence is real when the ratio of the standard deviation of its real part-to-the standard deviation of its imaginary part exceeds 2.5. This threshold seems to be sufficient because of eigenvectors normalization. This stage allows us to eliminate the effects of the global transmission filter.

The last stage is the binarization. It consists in determining the chip period T_c (hence the length of the sequences) before seeking the binary sequence the nearest to the spreading sequence estimated in the least squares sense for each sequence to be estimated. The second step is the other eigenvector synchronization, i.e. $\alpha_0=0$.

V. DOWNLINK TRANSMISSIONS

The downlink transmissions case is obtained by assuming u=0, i.e. $\alpha_0=\alpha_1$, in all the previous equations. It can be viewed as a transmission with delay times equal or null for all users. The correlation matrix becomes :

$$\mathbf{R} = \sigma_b^2 \left\{ \rho \beta \left\{ (1 - \alpha_0) \left(\mathbf{v}_{1_0} \mathbf{v}_{1_0}^* + \mathbf{v}_{2_0} \mathbf{v}_{2_0}^* \right) + \alpha_0 \left(\mathbf{v}_{1_{-1}} \mathbf{v}_{1_{-1}}^* + \mathbf{v}_{2_{-1}} \mathbf{v}_{2_{-1}}^* \right) \right\} + \mathbf{I} \right\}$$
(20)

The FROBENIUS square norm is given by:

$$\|\mathbf{R}\|^2 = 4\sigma_b^2 \left\{ 2\rho \left(\alpha_0^2 - \beta \alpha_0 + \beta^2\right) + 4\rho \beta + N \right\}$$
 (21)

The synchronization criterion becomes:

$$F = \alpha_0^2 - \beta \alpha_0 + \beta^2 \tag{22}$$

its derivative is canceled for $\alpha_0 = \frac{\beta}{2}$. With the adopted notations, this is equivalent to $t_0 = \frac{T_s}{2}$. The derivative is negative before this value and positive afterwards. It ensues that the maxima of F are at the ends, i.e. in $t_0 = 0$, and in $t_0 = T_s$, what is equivalent to $t_0 = 0$. After synchronization, the correlation matrix can be expressed as:


$$\mathbf{R} = \sigma_b^2 \left\{ \rho \beta \left\{ \mathbf{v}_1 \mathbf{v}_1^* + \mathbf{v}_2 \mathbf{v}_2^* \right\} + \mathbf{I} \right\}$$
 (23)

Contrary to the asynchronous case, the two largest eigenvalues of the same matrix correspond to the two eigenvectors (\mathbf{v}_1 and \mathbf{v}_2). Each of them contains a pseudo-random sequences.

In most of the cases (for both downlink and uplink transmissions), and especially when the pseudo-random sequences used are very close, each estimated constellation can be a linear combination of the constellation obtained with each sequence. It is worth noting that this linear combination can be removed by using the method introduced in Appendix A and based on linear algebra theories. It allows one to retrieve the transmitted symbols.

VI. SIMULATION RESULTS

Simulations were carried out with two real GOLD sequences, traditionally used in CDMA systems [14]. Their length was $P=2^n-1=31 \quad (n=5)$. The chip frequence was $F_c=40$ Mhz, the initial sampling frequence was $F_e=200$ Mhz, the SNR was -3dB at the transmitter input. The initial number of window was N=58, with a duration of $550\mu s$, and the number of samples was 32768. The symbols belong to a QPSK constellation. The two signals were respectively spread by the pseudo-random sequence $n^\circ 1$ and $n^\circ 2$ (Fig. 4) and lasted $163.84\mu s$. The estimated symbol period was $T_s=0.775\mu s$. It was set $t_0=0.1103,\ t_1=0.4690,\$ and then $\tau=0.3587.$






Fig. 4. True sequences

Fig. 5 shows the correlation matrix and evidences the overlapping of the two 2-dimension subspaces (left side on Fig. 5), which together generate four dominating eigenvalues (right side on Fig. 5), the others are equal to the additive noise variance. The correlation matrix was computed to highlight desynchronization times (between the two signals, and between each of them and the analysis windows). The diagonal of the correlation matrix shows them clearly.

Fig. 6 depicts the synchronization criterion calculated by moving along the diagonal of the correlation matrix




Fig. 5. Eigenanalysis before synchronization

and calculating the square norm of the shift-induced submatrix for each value of shift. This square norm will be maximum for the two clear zones to the deduction of desynchronization times. In agreement with the theory, there are two peaks of the criterion corresponding to the two maxima whose X-coordinates give times of desynchronization. The number of peaks give the number of active users over the analysis window.

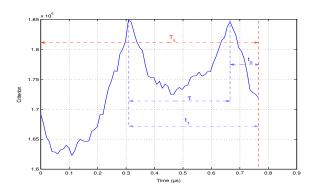


Fig. 6. Synchronisation Criterion

Fig. 6 gives: $\hat{t}_0 = 0.1093$, $\hat{t}_1 = 0.4670$; and the time delay $\hat{\tau} = 0.3577$. These values are very close to the true ones. The signal can now be synchronized. This stage can be interpreted as the extraction of two submatrices corresponding to synchronized signals (Fig. 7). In agreement with the theory, an eigenanalysis on one of them clearly shows three dominating eigenvalues (Fig. 7). The eigenvector corresponding to the largest eigenvalue contains one of the spreading sequences. The estimated value \hat{t}_1 allows the other signal

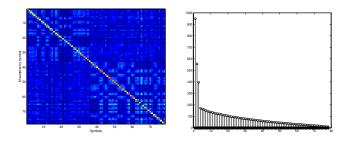


Fig. 7. Eigenanalysis after synchronization

synchronization. At this stage, we have an estimation of the pseudo-random sequences.

The estimated sequences are rectified to compensate for the channel-produced dephasing. The effects of global transmission filter are canceled by normalizing in phase. The values of spreading sequences being either +1 or -1, among these bipolar sequences we need to find those that are the closest to the estimated sequences within the meaning least squares. Fig. 8 shows the two estimated bipolar sequences.

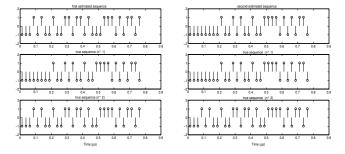


Fig. 8. Estimated sequences

Finally, the demodulation of estimated symbols, in cooperative or non cooperative contexts, needs an additional treatment. An example of constellations obtained after demodulation of the two signals is represented on Fig. 9; it is similar to those $(QPSK \mod 1)$ modulation) obtained in cooperative context. Impact dispersions on constellations are due to the low SNR (-8.5dB) at the receiver output).

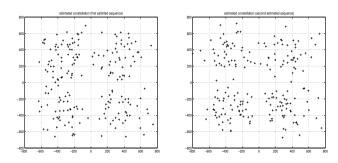


Fig. 9. Estimated constellations

VII. CONCLUSION

We proposed, here, a new blind criterion for synchronizing and estimating spreading sequences in CDMA transmissions. We have focused on the synchronization criterion which is the most important step in our method. Moreover, in practice the proposed method requires no eigenvalues computing. Indeed, one needs to compute only the sum of the estimated correlation matrix elements. Furthermore, the proposed synchronization criterion can provide a good estimation of the total number of users in the CDMA uplink transmissions.

Once estimated by the proposed method, pseudorandom sequences can be used in traditional CDMA multi-user receivers so as to recover the symbols. The additional processing modules used here aimed at solving dephasing problems due to the transmission channel.

The effects due to the number of analysis windows, SNR, the numbers of users and the selection of spreading sequences (i.e according to their correlation properties and their length) are still under study. This will enable us later to give the limits and performances of our method.

APPENDIX

A. Method for canceling the linear combination

Let us note \mathbf{V} a $(q \times 2)$ -matrix whose columns contain the two estimated sequences; \mathbf{Y} is the corresponding $(q \times N)$ -matrix (arrangement columns after columns), and $\mathbf{Z} = \mathbf{V}^T\mathbf{Y}$ the matrix that contains the estimated symbols. Let us take a (2×2) -unitary matrix \mathbf{A} , in the following form (without loss of generality):

$$\mathbf{A} = \begin{pmatrix} \gamma & -\delta e^{j\theta} \\ \delta & -\gamma e^{j\theta} \end{pmatrix} \tag{24}$$

where $0 \le \gamma \le 1$, and $\delta = \sqrt{1 - \gamma^2}$. We define the following criterion :

$$C = |\overline{(|z_1|^2 \cdot |z_2|^2)} - \overline{(|z_1|^2)} \cdot \overline{(|z_2|^2)}|$$
 (25)

where z_1 and z_2 respectively represent the first and second lines of matrix \mathbf{Z} ; $\overline{(.)}$ represents the average of (.). Then, we proceed by iteration on the possible values of γ . For each value, we compute the matrix \mathbf{A} and a new matrix : $\hat{\mathbf{Z}} = \mathbf{Z}^T \cdot \mathbf{A}$.

Among the values of γ , δ and θ , we keep those that minimize the criterion C. Hence, the corresponding obtained matrix $\hat{\mathbf{Z}}$ contains the estimated constellation. The results obtained with this method are illustrated below.

Fig. 10 shows the C criterion obtained in the downlink case, under the same experimental conditions as in

section VI. The values that minimize this criterion are approximatively : $\hat{\gamma} = 0.8182$ and $\hat{\theta} = 0.1468$. Fig. 11

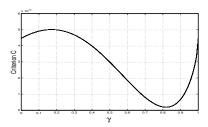
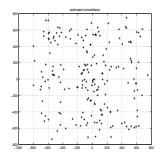


Fig. 10. Criterion C

represents the estimated constellation before and after treatment. It highlights (figure on left side) superimposed constellations, due to the linear combination. Once the linear combination has been removed, the final constellation obtained is very close to a QPSK constellation. The dispersion is due to the low SNR.



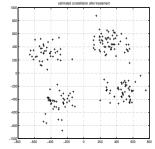


Fig. 11. Constellation before and after treatment

B. Estimation of sequence and chip periods

The sequence bipolarization stage is held as follows: The minima L_{min} and maxima L_{max} for the length L of the estimated sequence are set. Then, each value of L is iterated to determine the bipolar sequence corresponding to the estimated sequence within the meaning of least squares. The value of L that gives the best autocorrelation property with the lowest mean square error is kept. Knowing the estimated symbol period T_s allows one to deduce the chip period. Hence, we compute the chip period: $T_c = T_s/L$.

REFERENCES

- M. K. Tsatsanis, G. B. Giannakis, Blind Estimation of Direct Sequence Spread Spectrum Signals in Multipath, IEEE Transactions on Signal Processing, Vol. 45, No. 5, May 1997, pp. 1241-1252.
- [2] G. Burel, C. Bouder, Blind estimation of the pseudo-random sequence of a direct spread spectrum signal, IEEE-MILCOM, Oct. 2001

- [3] G. Burel, C. Bouder, *Detection of direct spread spectrum transmissions without prior knowledge*, IEEE-GLOBCOM,Nov. 2001.
- [4] R. L. Picholtz, D. L. Schilling, L. B. Milstein, *Theory of Spread-Spectrum Communications A Tutorial*, IEEE Trans. on Communications, vol. COM 30, No. 5, May 1982, pp. 855-884.
- [5] D. T. Magill, F. D. Natali, G. P. Edwards, Spread-Spectrum Tehenology for Comercial Applications, Proceedings of the IEEE, Vol. 82, No. 4, April 1994, pp. 572-584.
- [6] Z. Xu, Blind Identification of Co-Existing Synchronous and Asynchronous Users for CDMA Systems, IEEE Signal Processing Letters, Vol. 8, No. 7, July 2001, pp. 212-214.
- [7] X. Wang, H. V. Poor, Blind Multiuser Detection: A Subspace Approach, IEEE Trans. on Information Theory, Vol. 44, No. 2, pp. 667-690, March 1998.
- [8] B. Xu, C. Y. Yang and S. Y. Mao, An Improved Signal Subspace Estimation Method and Its Application to Multiuser Detection, WCNC 2002 - IEEE Wireless Communications and Networking Conference, No. 1, March 2002, pp. 58-60.
- [9] G. Ricci, M. K. Varanasi, A. De Maio, Blind Multiuser Detection via Interference Identificatio, IEEE Transactions on Communications, Vol. 50, No 7, July 2002, pp. 1172- 1181.
- [10] K. Waheed, K. Desai and F. M. Salem, Blind Multi User Detection in DS-CDMA Systems using Natural Gradient based Symbol Recovery Structures, 4th International Symposium on Independent Component Analysis and Blind Signal Separation (ICA2003), April 2003, pp. 727-732, Nara, Japan.
- [11] J. K. Tugnait and T. Li, *Blind Asynchronous Multiuser CDMA Receivers for ISI Channels Using Code-Aided CMA*, IEEE Journal on Selected Areas in Communications, Vol. 19, No.8, August 2001, pp. 1520-1530.
- [12] A. Napolitano and M. Tanda, Blind Parameter Estimation in Multpiple-Access Systems, IEEE Transactions on Communications, Vol. 49, No. 4, April 2001, pp. 688-698.
- [13] D. V. Sarwate, M. B. Pursley, Crosscorrelation Properties of Pseudorandom and Related Sequences, Proceedings of the IEEE, Vol. 68, No. 5, May 1980, pp. 593-619.
- [14] J. G. Proakis, *Digital Communications*, Third Edition, Mc Graw Hill Eds, 1995, ISBN 0-07-113814-5.
- [15] 3GPP2 C.S0002-3.0, Physical Layer Standard for cdma2000 Spread Spectrum Systems, June 2001
- [16] J. S. Lee, L. E. Miller, CDMA Systems Engineering Handbook, Artech House Publishers, Boston, London, 1998, ISBN 0-89006-990-5

ACKNOWLEDGEMENTS

This work has been supported by the Brittany Region.